# Multiplet Analysis

B. Delley

Paul Scherrer Institute, CMT, Villigen PSI, Switzerland

Talk at Zuoz Summer School 2015 Aug. 19.

# outline

- intro, quantum mechanics perspective of materials
- background on electronic structure
- A) orbital theories
- B) wavefunctions and multiplets
- set of examples
- conclusion

### Quantum Mechanics: Particles - Waves





Planck 1900 ħ light corpuscule

de Broglie 1924 particle wave duality



Heisenberg 1927  $\sigma_{\mathbf{x}}, \sigma_{\mathbf{p}} \geq \hbar/2$ 



Schrödinger 1926 wave equation

Scope for this talk: electrons (nuclei) interacting with photons [XAS,RIXS,XMCD] (neutrons,muons)

QM scale is important for useful materials:

- semiconductors: point defects
- atomic scale processes in chemical reactions
- atomic scale at the very edge: surface, interface, cracks

#### Quantum Mechanics: Schrödinger Equation

stationary form wave equation for a single particle:

$$\epsilon_k \Psi_k(\mathbf{r}) = \left(\frac{-\hbar^2}{2m} \nabla^2 + V(\mathbf{r}) \Psi_k(\mathbf{r})\right)$$

 $\epsilon_k \Psi_k(\mathbf{r})$ , a wave function in 3d, orbital

Many electrons: eigenvalue problem involving coupled partial differential equations in 3 coordinates.

General problem with N particles involves 3N coupled equations.

$$E_k \Psi_k(\mathbf{r}_1 \dots \mathbf{r}_n) = \sum_i \left(\frac{-\hbar^2}{2m} \nabla_i^2 + V(\mathbf{r}_i) + \frac{1}{2} \sum_j \frac{e^2}{|\mathbf{r}_i - \mathbf{r}_j|}\right) \Psi_k(\mathbf{r}_1 \dots \mathbf{r}_n)$$

 $E_k \Psi_k(\mathbf{r_1...r_n})$  a many-particle wave function, can be expanded as sum of determinants involving orbitals



"The underlying physical laws necessary for the mathematical theory of a large part of physics and the whole of chemistry are thus completely known, and the difficulty is only that the exact application of these laws leads to

Dirac 1928 equations much too complicated to be soluble."

a) orbital theories: from back of envelope to first principles density functional theory (DFT), band-structure theory.

b) wavefunction theories: for finite size systems, often limited wf expansion, quantum chemistry, MULTIPLET.

c) model hamiltonians: great variety, strict simplification to specific interest like coupling to a particular type of collective mode.

a+b) may have minor extensions inspired by model hamiltonians. example LDA+U

# from Schrödinger back to single-electron eqn: orbitals



John Slater 1900-1976 HF, LDA, books



John Pople 1925-2004 NP 1998 UHF (+ Nesbet 1954) GAUSSIAN



Walter Kohn \*1923 NP 1998 1964/65 DFT

orbitals arise by factoring the wavefunction, and – orbitals arise from single determinant form of approximate QM wavefunction

Further theories range from more crudely described orbitals (example Hückel: just coefficients) to more elaborate theories involving more than one determinant as approximate QM wavefunction.

#### QM and density functional theory

theorem Hohenberg Kohn 1964: the quantum mechanical ground state is a universal functional of the density.

$${\sf E}_{ ext{gs}} = {\sf F}[
ho] + \int V_{ ext{ext}}({f r}) 
ho({f r}) d{f r}$$

approximations are: Thomas-Fermi-Weizsäcker functionals.

theorem Kohn Sham 1965: define density and kinetic energy in terms of orbitals !

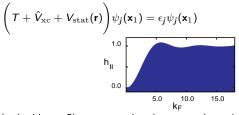
$$E_{\rm gs} = \sum_{i} \frac{-\hbar^2}{2m} (\nabla \phi_i(\mathbf{r}))^2 + U_{\rm elst}[\rho] + E_{\rm xc}[\rho] + \int V_{\rm ext}(\mathbf{r})\rho(\mathbf{r})d\mathbf{r}$$

with approximations: KS, then LDA, GGA, hybrid-GGA, meta-GGA ...

#### Orbital theories and DFT

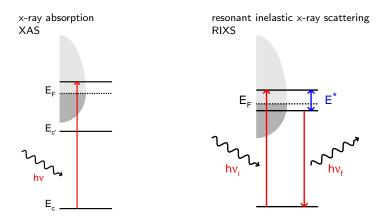
electrons in the field of classical nuclei (Born Oppenheimer) electrons in the field of all other electrons (Orbitals)

minimization ot total energy  $E_t = E + U_{\text{stat}}$  yields:



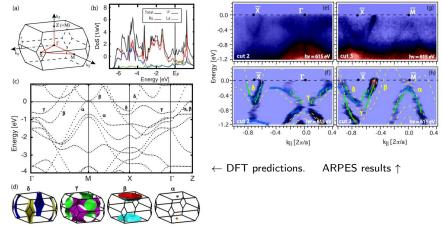
basic idea: Slater approximation, use dynamical exchange potential of homogeneous electron gas

#### Orbitals sketch: X-Ray Core Spectroscopies



intra atomic e-e interaction leads to atomic multiplet spectra: Moser et al PRB 53, 2518 (1984) XAS, EELS, XPS

### DFT bandstructure and ARPES of LaRu<sub>2</sub>P<sub>2</sub>



decisive early input for Phys. Rev. Lett. 2012 Razzoli et al.

### EXAFS theory, an application of DFT

EXAFS (extended absortion fine structure) involves excitations high above the absorption edge. The final state electrons are well described by the mean field. The oscillations in absorption versus photon energy can be interpreted as coming from interference of the single electron wave with the multiply scattered waves. It can yield structural information. EXAFS codes are specialized DFT codes for such highly exited orbital waves. Example, FEFF code by Rehr et al.

# Excitation Energies for the Ti<sup>4+</sup> Ion: Atomic Multiplets

KS	TDDFT-RPA	TDDFT-ALDA	MULT-AR	MULT-SO	exp
38.18	51.27	49.37	51.29	51.30	49.01
38.18	40.74	39.14	37.75	37.90	38.61
38.18	38.18	38.18	37.50	37.69	38.05
				37.59	38.34
38.18	38.18	38.18	37.50	37.41	38.36
				37.36	38.12
				34.91	36.05
38.18	38.18	36.89	34.67	34.68	35.84
				34.46	35.62
				33.21	34.38
38.18	38.18	36.15	33.09	32.93	34.14
				32.79	34.03

#### ground state configuration $3s^23p^63d^0$ , excited states $3s^23p^53d^1$

TDDFT: Excitations in Hilbertspace spanned by single excitations from ground state determinant of molecule.

Multiplet theory: Hilbertspace spanned by minimal basis set in atomic configuration. energies in [eV]. K = 0 between det. differing by more than a double excitation.

#### Wave-Functions: Atomic Multiplet Theory and Calculations

number of states spanned by open shells, example:

ground state configuration  $3d^6$ : dimension  $\left(\frac{10}{6}\right) = 210$ XAS final state configuration  $2p^53d^7$ : dimension  $\left(\frac{5}{6}\right)\left(\frac{10}{7}\right) = 720$ 

Cowan, Thole: HF scalar relativistic atom SO + e-e jj blocked variation xtal-field second variation challenge: lower symmetries than  $C_{4\nu}$ development now by Frank de Groot present approach: DFT Dirac atom e-e + xtal-field variation challenge: large matrices Uldry PRB 85 125133 2012

crystal environment breaks spherical symmetry our preference: define crystal field by position and charge of neighbor ions

Moser Schneider Baer Delley al PRB 53, 2518 (1984) Cowan Thole Sawatzky (1985)

# Atom with Single Open Shell

example: V atomic orbital levels relativistic DFT calculation for neutral atom:

n	l	j	$\kappa$	occ.	eigenvalue (ev)
1	0	1/2	-1	2.00	-5349.033
2	0	1/2	-1	2.00	-600.364
2	1	1/2	1	2.00	-506.793
2	1	3/2	-2	4.00	-499.717
3	0	1/2	-1	2.00	-69.602
3	1	1/2	1	2.00	-44.311
3	1	3/2	-2	4.00	-43.473
3	2	3/2	2	3.00	-5.314
4	0	1/2	-1	2.00	-4.959
3	2	5/2	-3	0.00	-5.248

Note: the neutral atom is a fair approximation for the avg charge distr. The formal charge hints at filling of localized shells: V neutral atom:  $3d^3 4s^2$ ,  $V^{3+}$ :  $3d^2$ 

### Hilbert space is spanned by determinants

Sketch of combinatorial possibilities for determinants for  ${\rm p}^2$  charactereized by occupancy of spin-orbitals  $m_\sigma,m_\ell$ 

1	1 - 1
1	1 - 1
2	1 1 -
3	1 - 1 -
4	11
5	1 1
6	-11
7	1 1
8	- 1 1 -
9	1 1
10	1 1 -
11	1 1
12	1 1
13	- 1 - 1
14	- 1 1
15	1 - 1

-

15 for p<sup>2</sup>, 45 for d<sup>2</sup> , for L<sup>n</sup> :  $n_h = (4L+2)!/((4L+2-n)!n!)$ 

#### Open Shell with e-e Interaction

Term energies for  $V^{3+}$  d<sup>2</sup>:

n	ndeg	J	S	L	energy (eV)	symbol
1	21	4.0	1.0	3	0.000	зF
2	5	2.0	0.0	2	1.287	$^{1}D$
3	9	2.0	1.0	1	1.575	³Р
4	9	4.0	0.0	4	2.022	<sup>1</sup> G
5	1	0.0	0.0	0	4.977	<sup>1</sup> <i>S</i>

Hund's rules for ground state:

- 1) maximum multiplicity, = 2S + 1
- 2) largest value of the total orbital angular momentum

n	ndeg	J	ر symbol	energy (eV)	exp energy	
1	5	2	<sup>3</sup> F <sub>2</sub>	0.000	0	
2	7	3	<sup>3</sup> F <sub>3</sub>	0.040	0.040	
3	9	4	<sup>3</sup> F <sub>4</sub>	0.092	0.091	
4	5	2	${}^{1}D_{2}$	1.337	1.359	
5	1	0	<sup>3</sup> P <sub>0</sub>	1.601	1.627	
6	3	1	<sup>3</sup> P <sub>1</sub>	1.615	1.641	
7	5	2	<sup>3</sup> P <sub>2</sub>	1.646	1.669	
8	9	3	<sup>1</sup> G <sub>4</sub>	2.076	2.280	
9	1	0	<sup>1</sup> S <sub>0</sub>	5.031	5.265	

The L-S term symbols are a reminder of the states being perturbed by S-O. No strict reference to quantum numbers is implied.

Hund's rules for ground state:

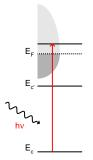
3a) outermost subshell half-filled or less: lowest value of J

3b) outermost subshell more than half-filled: highest value of J

# $V^{3+}$ with e-e, S-O, low symmetry Xtal

crystal field or hybridization can be of comparable strength as the open shell on-site e-e interaction.

all states may become formally 'fully symmetric'.



$$I(\omega) \propto \sum_{c} |\langle \psi_{c} | \hat{\mathcal{O}} | \psi_{0} \rangle|^{2} rac{\Gamma_{c}/\pi}{(\hbar\omega + E_{0} - E_{c})^{2} + \Gamma_{c}^{2}}$$

 $\psi_c, \psi_0$  are wavefunctions. The matrix element eq for dipole transitions involves a dipole mtx elem between the active orbitals and also an overlap factor for the passive orbitals.

Note:  $\Gamma_c$  core hole limits spectral resolution, physically due to core hole decay, here just a parameter

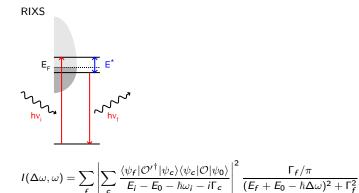
a sample sketch of core hole determinants

core	valence
11111-	1 - 1 - 1
111-11	1 - 1 - 1
11111-	1 - 1 1
11111-	1 - 1 1 -
111-11	1 - 1 1

for  $\mathsf{V}^{3+}\ 2\mathsf{p}^6\ 3\mathsf{d}^2$  groundstate has 720 excited states in the configuration.

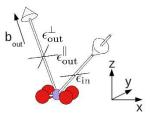
for  $L_c L^n$ :  $n_{h^*} = 2(2L_c + 1)(4L + 2)!/((4L + 2 - n - 1)!(n + 1)!)$ 

#### **RIXS**



Note:  $\Gamma_f$  limits spectral resolution

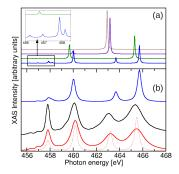
# It is easy to specify such calculations



basic set of keywords: new XAS atom V ground\_state 2p6 3d2 core\_hole\_broad 0.3 scaler\_coulomb 1.0 scaler\_so\_coupling 1.0 scaler\_xtal\_field 1.0 xtal\_file ligands.dat polar in 0 0 1

specify: for linear polarization: polarization vector for unpolarized detection: beam direction in same coordinate system as ion positions

# XAS for cubic $SrTiO_3$



 ${\sf Ti}^{4+}$  ground state configuration  $2p^63d^0$  $\rightarrow 2p^53d^1$ 

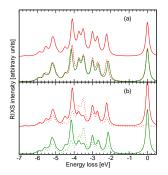
a) 'raw' theory NR NR+xtal SO SO+xtal (incl  $\Gamma_c 0, \ \Delta \epsilon_c$ )

b) semi-empirical comparison

#### raw

exp Schlappa et al 2008  $S_{coul} = 0.85 S_{xtal} = 1.3 S_{SO} = 0.93$   $\Gamma = 0.2 \dots 0.8 \text{ eV}$ 

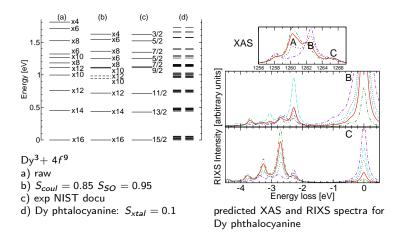
# RIXS monoclinic MnO



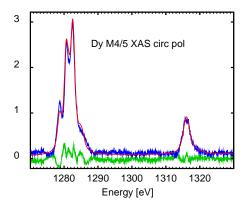
exp Ghiringelli et al 2009 Mn configuration  $2p^63d^5$  at +3.6eV,  $\Gamma_f = 0.10eV$ cubic MnO monoclinic a) with polarization average on detector comparison with cubic scaled b) polarization dependence for  $\epsilon_{out}^{\parallel}$  full line  $\epsilon_{out}^{\perp}$  dotted line

distortion of  ${\rm MnO}_6$  octahedra has smaller impact than polarization

#### example with Rare Earth element



# Circ pol XAS for Dy



# Conclusion

despite Dirac's somewhat pessimistic view:

- multiplet calculations for localized open shell atoms give a fair account of the near edge structure in XAS and other core spectroscopies.
- the multiX code makes such calculations accessible to anybody interested.
- such computations can help to establish the proper hypothesis on the state of a material.
- Systematic computation of crystal-field multiplets for x-ray core spectroscopies; A Uldry F Vernay B Delley, Phys. Rev. B 85, 125133 2012.
- Program Docu+Download: http://multiplets.web.psi.ch